

LEBANESE REPUBLIC PRESIDENCY OF THE COUNCIL OF MINISTERS

STATISTICAL YEARBOOK 2008



LEBANESE REPUBLIC PRESIDENCY OF THE COUNCIL

OF MINISTERS

STATISTICAL YEARBOOK 2008

GENERAL DIRECTOR'S MESSAGE

The Central Administration of Statistics (CAS) is pleased and delighted to present to all the stakeholders in socioeconomic, environmental, and research fields the Statistical Yearbook 2008.

As CAS believes in dynamic improvement and quality work, the Statistical Yearbook 2008 is unique especially that it covers new sectors and variables and expands old ones.

In fact, this Yearbook studies Lebanon administrative division and presents the mission and vision of CAS.

The environment sector is better studied through the knowledge provided by MEDSTAT II Environment Program and by the UN ESCWA. Therefore, it studies morphology, geology, climatology, hydrology, and vegetation. It also sketches a holistic vision of the water sector in Lebanon for the first time.

This yearbook studies also agriculture through the traditional variables provided by the Ministry of Agriculture and by the Green Project. It also includes the results of the agricultural census conducted by the Ministry of Agriculture between 1997 and 2005.

As for the industry chapter, it expands the existing variables and adds new ones such as the tariffs and stock movements of petroleum products, the geographic distribution of hydrocarbon stations in Lebanon by investor, and the book industry.

Regarding the construction permits, this yearbook takes into consideration the Annual report for construction permits published by l'Ordre des Ingénieurs et des Architectes de Beyrouth in order to enlarge the existing data and to add new variables.

The Statistical yearbook 2008 exploits better the foreign trade data and definitions published by the Customs General Directorate in order to present data related to values, gross and net quantities.

We also decided to include a new chapter in this yearbook which is the habitat statistics which data are provided by the Bank of Habitat and by the Public Housing Institution.

As regards the tourism chapter, we decided to exploit the knowledge learnt throughout CAS cooperation with MEDSTAT II Tourism Program to study the tourism phenomenon through the supply and the demand sides.

Concerning the chapter on transport, we decided to study to the maximum extent the data provided by the Port Authorities in Lebanon, by the General Directorate of Civil Aviation, and by the General Directorate of Interior Security and by Liban Post.

On the subject of finance, we exploited more data published by the Central Bank of Lebanon, the Association of Banks in Lebanon, the Beirut Stock Exchange, and MIDCLEAR.

About education, we used to publish higher education data in Lebanon. But this year we add a new category which is higher education statistics published for the first time in Lebanon according to the International Standard Classification of Education (ISCED).

As for health, we exploit the Statistical Bulletins published by the Ministry of Health for the years 2006, 2007, and 2008 to display new data such as selected morbidity indicators, HIV/AIDS incidence and prevalence and vaccines.

On the topic of professional activities, we use the financial data published by the Ordre des Médecins au Liban.

As a result of all these efforts and as we have promised our stakeholders a better quality of statistics, the Statistical Yearbook 2008 is now here and it consists of five parts and 16 chapters. We would like also to mention that each chapter displays with summary tables and charts the available detailed figures in excel sheets.

Furthermore, we would like to thank all our ministerial, administrative and private counterparts who worked tightly with CAS in order to achieve the Statistical Yearbook 2008. We are also ready to cooperate with new administrative and private counterparts in order to improve the Statistical Yearbook 2008 data.

On CAS side, we appreciate the efforts of the specialist in economics Dr. Ghalia Hamamy in charge of the Statistical Yearbook and Monthly Bulletin (conception, data research and entry, analysis, translation, and page design), the specialist in geography Vicken Ashkarian for the thematic maps, the assistant statistician Saker Beainy, and the investigator Awad Zarzour for their devotion to field work within a teamwork dedicated to this task.

Finally, we hope that the Statistical Yearbook 2008 will meet all our stakeholders' expectations.

Central Administration of Statistics
General Director

Dr. Maral Tutelian Guidanian

LEBANON AND THE FIGURES

The Statistical Yearbook 2008 consists of 5 parts and 16 chapters.

Part I – Residents in Lebanon. It consists of one chapter.

Chapter 1 – Residents in Lebanon: Data are related to residents' vital statistics and work permits in Lebanon.

Part II – Environment, Green Project and Agriculture. It consists of two chapters.

Chapter 2 – Morphology, climatology, hydrology, vegetation, and environment: Data are related to geomorphology, geology and soil, climatology, temperature, rainfall, wind power and direction, rainy days, hydrology in its geographic, statistical and institutional aspects, vegetation zones, forest fires and reforestation.

Chapter 3 – Green Project and agriculture: Data are related to the Green Project Activities, the foreign trade of agricultural products and the agricultural census conducted by the Ministry of Agriculture between 1997 and 2005.

Part III – Industry. It consists of one chapter.

Chapter 4 – Industry: Data are related to the production of some goods (cement, bottled water, soda, and juice), the industrial foreign trade, the imports, tariffs and warehouse of petroleum products, the energy sector (Electricité du Liban), the geographic distribution of hydrocarbon stations by investor, and the book industry.

Part IV – Business and Real Estate Registers, Entrepreneurship, Construction, Engineers and Trade. It consists of two chapters.

Chapter 5 – Business and real estate registers, entrepreneurship, construction and engineers: Data are related to the statistics of business register (new establishments distributed by geographic zone, legal status and economic activity), construction permits (Ordre des Ingénieurs et des Architectes de Beyrouth and the Order of Engineers and Architects of Tripoli – Lebanon), entrepreneurship statistics (Kafalat activity), real estate transactions in number and in value (sales, donations, and

successions, mortgages, levied mortgages, seizes, levied seizes, real estate number, transactions, and contracts, and real estate court).

Chapter 6 – Trade: Data deal with the Consumer Price Index made by CAS and with the foreign trade statistics published by the Customs General Directorate (Special and general foreign trade by section and chapter, by values, net and gross quantities, and continent, re-exports, transit, customs and value added tax revenues). This chapter displays the definitions of some foreign trade technical terms.

Part V – Services. It consists of 10 chapters.

Chapter 7 – Habitat: Data are provided by the Bank of Habitat and to the Public Housing Institution.

Chapter 8 – Tourism: Data mainly study the tourism phenomenon through supply such as occupancy (arrivals, nights spent and bed places in accommodations), demand (tourist sites visitors and hotel visitors and expenditures), and tourism generated employment.

Chapter 9 – Transport and post: Data deal with sea, air and road transport. As for sea transport, data are provided by all the Port Authorities in Lebanon. Regarding air transport statistics, the data provided electronically by the General Directorate of Civil Aviation is exploited to the maximum extent to generate very detailed air transport statistics of landings and take-offs, incoming and outgoing and transit passengers, loaded and unloaded cargo and mail by airline and by airline-airport. The data deal also with over flights and with air infrastructure and equipment. Road transport data display statistics regarding public and private collective transport, new vehicle recorded stocking, and road accidents by type (collision, pedestrian, against object, sliding, and car turn), Mohafazat, and consequences (accident, killed, injured, and material damage). Finally, mail and parcels data deal with Liban Post statistics regarding incoming and outgoing mail and parcels.

Chapter 10 – Financial sector: Data are provided by the Central Bank of Lebanon, the Association of Banks in Lebanon, Beirut Stock Exchange, Midclear and the Order of Money Exchangers in Lebanon. The Central Bank of Lebanon data deal with the balance sheet of the Central Bank of Lebanon and of commercial banks, the distribution of ATMs, the bank loans to economic sectors, the monetary situation, the banks clearings, the treasury Bills in circulation, the exchange rate, the private sector deposits in commercial banks, and the financing of foreign trade. As for the data

given by the Association of Banks in Lebanon, they display mainly the geographic distribution of bank agencies and employees salaries and allowances. The statistics provided by the Beirut Stock Exchange illustrate the monthly transactions and their value and the market capitalization at the end of period and at the end of the month. The Midclear data present the shareholders' number, the value of traded bonds, the cleared value, and the Management of Registrar's. Finally, data given by the Order of Money Exchangers in Lebanon exhibit the geographic distribution of these money exchangers by category (A and B).

Chapter 11 – Public finance: Data are provided by the Ministry of Finance regarding the fiscal performance and by economic classification.

Chapter 12 – Education: Data are provided by the Centre de Recherche et de Développement Pédagogique. They deal with academic, vocational and higher education. As for higher education, it is also studied according to the International Standard Classification of Education (ISCED).

Chapter 13 – Health: Data are provided by the Syndicat des Hôpitaux au Liban and by the Ministry of Public Health. Data given by the Syndicat des Hôpitaux au Liban deal with the private hospitals statistics. As for the data provided by the Ministry of Public Health, they display the hospitals related to the Ministry of Public Health by contracts and by geographic distribution, selected morbidity indicators, HIV/AIDS incidence and prevalence, and the Ministry of Public Health itemized budget.

Chapter 14 – Insurance and reinsurance: Data are provided by the Ministry of Trade and Economy for the year 2007. These data deal with the licensed insurance companies, the consolidated sector progress report (2001-2007), the consolidated sector balance sheet, the consolidated and condensed profit and loss, the consolidated sector income statement and, the taxation on insurance by branch.

Chapter 15 – Public insurance: Data are provided by the Civil Servants' Fund. They display old and new members and beneficiaries distributed by Ministry/Administration and by branches. They also show medical care and social contributions in volumes and in value.

Chapter 16 – Professional activities: Data deals with doctors, dentists, pharmacists and pharmacies, nurses, physiotherapists, photographers, and lawyers.

Finally, we adopted the "mode" to analyze the statistical variables.

THE STATISTICAL YEARBOOK 2008 TEAM

(By alphabetical order)

Mr. Albert Khalil: Statistical Mathematician, Production Statistics Department

- Business register
- Public collective transport

Mr. Awad Zarzour: Investigator, Production Statistics Department

Data gathering

Dr. Ghalia Hamamy: Specialist in economics, Coordination and National Accounts Department

- Analyzing all tables and writing all chapters
- Page design
- Translation
- Data research
- Lebanon and the figures
- Statistical Compendium 2008
- Vital statistics
- Environment and water
- Green Project
- Agricultural foreign trade
- Industry
- Construction permits and engineers
- Kafalat
- Real estate register
- Foreign trade
- Bank of Habitat
- Tourism: tourist sites tariffs, hotels and furnished apartments rooms and beds occupancy, total number of nights and lengths of stay by country in hotels and furnished apartments, and average tariffs of hotels in USD
- Sea transport
- Air transport: over flights, infrastructure and equipment, and IATA
- Road transport: private collective transport, new recorded vehicle stocking, and road accidents
- Financial sector
- Public finance
- Health
- Insurance and reinsurance
- Professional activities

Mrs. Hanan Slim: Programmer, IT Department

• Business register – IT work

Ms. Ibtissam el-Jouni: Specialist in sociology, Household and Social Sector Statistics Department

- Book industry
- Higher education ISCED

Mr. Jawad Shaito: Assistant Statistician, Household and Social Sector Statistics Department

• Business Register

Ms. Nouhad Souaid: Computer operator, IT Department

Air transport

Mr. Saker Bainy: Assistant Statistician, Documentation, Publication & Printing Department

- Data gathering
- Translation
- Work permits
- Agricultural census (1997-2005)
- Public Housing Institution
- Tourism: arrivals, departures and tourist sites visitors
- Post
- Education
- Public insurance

Mr. Vicken Ashkarian: Specialist in geography, Documentation, Publication & Printing Department

- Thematic maps
- Administrative division of Lebanon
- Co-writing Republic of Lebanon in 2008 and chapter 2 with Dr. Ghalia Hamamy

THE REPUBLIC OF LEBANON IN 2008



Independence day: 22 November 1943

State symbol: The Cedar

Official language: Arabic

Other languages: French, English and Armenian

Currency: Lebanese Pound (LBP)

Capital: Beirut

General data

Area: 10,452 sq. Km.

Location: Eastern shores of the Mediterranean Sea, between longitudes 33° 03' 38" and 34° 04' 35" North and latitudes 35° 06' 22" and 36° 37' 25" East.

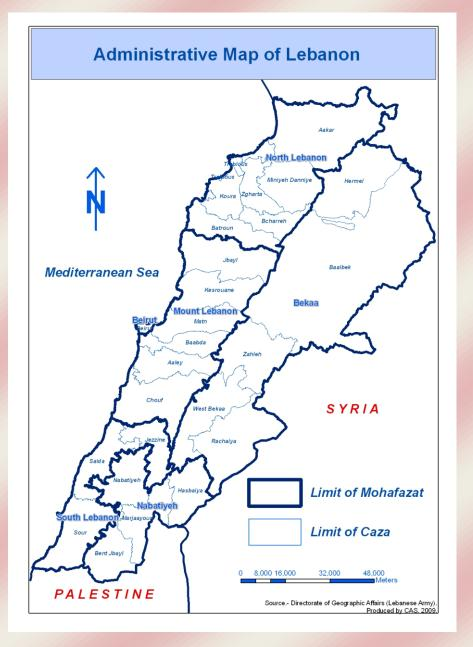
Form: rectangular with an average length of 217 km from North to South and a width of 80 km and 48 km at in the North and South, respectively.

Borders: Syria to the North and East, Palestine to the South and Mediterranean Sea to the West.

Territorial borders: 454 Km.

Height variation: 400–3,088 m.

Residents in 2007: 3,759,137 of whom 50.6% are females.



ADMINISTRATIVE DIVISION OF LEBANON

Located on the eastern coast of the Mediterranean, Lebanon is the second smallest country in the Middle East and in the Arab World. Its total surface area is around 10.452 km².

Due to its small size, population density and limited natural resources (water, soil and vegetation), Lebanon addressed the rest of the world to import resources and goods it lacks and to export its goods and services.

The special geographic position in the region, at the crossroads among several corridors crossing the East and the West, grants Lebanon several important roles, such as:

- Role of mediator and transit to and from Arab countries.
- Coastal role that helps creating numerous ports and developing trade activities.
- As the gate to the East, Lebanon played a regional role leading to adopt a policy of openness which transformed it into a commercial, banking and cultural hub.
- Being at the heart of the ancient world and enjoying a moderate weather and beautiful natural landscapes, Lebanon became a tourist and a summer destination.

Administrative division

Lebanon has two main levels:

- The *Mohafazat* (district) in the capital (or chief place) of which all public services are present under the authority of the *Mohafez*.
- The *caza* (sub-district), where it is possible to have several administrations under the authority of the *Caïmacam*.

The administrative division being in a continuous transformation process, the Law 522/2003 sets the ground to create two new *Mohafazats*, namely:

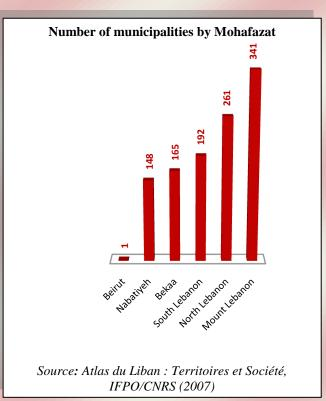
- BAALBEK-HERMEL (capital: Baalbek) with two cazas (Baalbek and Hermel);
- AAKKAR (capital: Halba) with the caza of Aakkar.

Nevertheless, various public administrations (including CAS) still adopt the six *Mohafazats* division.

Administrative division of Lebanon

Mohafazat	Capital	Caza	Capital
Beirut	Beirut		
Mount -		Baabda Matn Chouf	Baabda Jdeideh Deïr el Qamar
Lebanon	Baabda	Aaley Kesrouane Jbayl	Aaley Jounieh Jbayl
North Lebanon	Tripoli	Trablous Koura Zgharta Batroun Aakkar Bcharreh Minieh- Danniyeh	Trablous Amioun Zgharta Batroun Halba Bcharreh Minieh- Danniyeh
Bekaa	Zahleh	Zahleh Bekaa Gharbi Baalbek Rachaiya Hermel	Zahleh Joub Jannine Baalbek Rachaiya Hermel
South Lebanon	Saïda	Saïda Sour Jezzine	Saïda Sour Jezzine
Nabatiyeh	Nabatiyeh	Nabatiyeh Bint Jbayl Marjaayoun Hasbaiya	Nabatiyeh Bint Jbayl Marjaayoun Hasbaiya

On the administrative level, *Mohafazats* and *cazas* are followed by municipalities or local governments, which may sometimes correspond to Lebanese villages. Lebanon has around 1,550 villages and 1108 municipalities.





Statistical law number 1793 issued on February 22, 1979 and law number 2728 issued on February 28, 1980 pertaining the organization of CAS govern the Statistical System of Lebanon.

In respect of law 1793/1979, CAS is an entity of the Presidency of the Council of Ministers in charge of:

- Preparing the country statistics.
- Supervising technically other government statistical units.
- Preparing national accounts and balance of payments statistics.
- Conducting surveys and studies which are requested by the Council of Development and Reconstruction and other government units.

Article 5 of law 1793/1979 stipulates: "All government units have to provide CAS with all data requested. Private sector as well, has an obligation to respond to surveys conducted by CAS".

Article 7 of law 1793/1979 stipulates: "CAS staff is not permitted to provide users, including government units, with any data related to personal matters of households of financial state of individuals or private entities".

Fieldworks

and

Regional

Statistics

Departments in respect of law 2728/1980

Administrative

Administrative section

Accounting section

Equipments and supplies section

Production statistics

Data base of production section

Foreign trade section

Prices and internal commerce statistics section

Social and Household Sector Statistics

Housing statistics section

Labor statistics section

IT

Preparation of the IT work and archives section

Information conversion section

Computer section

Dissemination, Documentation and Printing

Coordination

and National

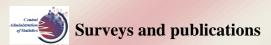
Accounts

Documentation section

Publication

section

Printing section



- Lebanon in figures 2008.
- Lebanese Economic Activity Classification 2008.
- Households' Living Conditions Survey 2007.
- Compendium Statistique National sur les Statistiques de l'Environnement au Liban 2006.
- Lebanese Administrative Districts 2005.
- Households's Living Conditions Survey 2004.
- Household Budget Survey 2004.
- Lebanon Family Health Survey (PAPFAM 2004).
- The State of Children in Lebanon 2000 Multiple Indicator Cluster Survey MICS 2).



- Ministries, public administrations and the private sector.
- MEDSTAT II Euro Mediterranean Statistical Cooperation Programme (2006-2009).
- Director General Meetings with representatives of international organizations.

STATISTICAL COMPENDIUM 2008

Category	Year	Statistics
		General data
Total area	2008	10,452 sq. meters
Residents	2007	3,759,137 people of whom 50.6% are females
Mohafazats	2008	6 Mohafazats
Cazas	2008	27 Cazas
Villages	2008	1,550 villages
Municipalities	2008	1,108 municipalities
Primary residences	2007	888,814 residences
Inflation rate	2008	5%
		Residents
		Births: 84,823 of whom 49.5% are females
		Deaths: 21,048 of whom 44.8% are females
Vital statistics	2008	Marriages: 37,593
		Divorces: 5,389
Employment rate	2007	43.4%
Unemployment rate	2007	9.2%
Delivered work permits by the	2007	Work permits delivered for the first time: 36,715
Ministry of Labor to foreigners	2008	Renewed work permits: 94,398
withistry of Labor to foreigners		Climatology
		RHIA: 22.4 degrees C
Mean temperature	2008	Beirut Golf: 22.7 degrees C
		Tripoli: 20.4 degress C
		Zahleh: 18.6 degrees C
		RHIA: 589.0 mm
	Beirut Golf: 815.4 mm Tripoli: 728.1 mm Zahleh: 366.1 mm	
Mm of rain		
		RHIA: 58.6%
Mean relative humidity	2008	Beirut Golf: 58.3%
		Tripoli: 58.6%
		Zahleh: 53.3%
		RHIA: 3.3 m/s
Mean wind power	2008	Beirut Golf: 27 m/s
		Tripoli: 2.8 m/s
		Zahleh: 2.9 m/s
		RHIA: 23.6.7 degrees
Maximal wind speed	2008	Beirut Golf: 242.5 degrees
wind speed	2000	Tripoli: 265.0 degrees
		Zahleh: 237.5 degrees
		RHIA: 60 days
Rainy days	2008	Beirut Golf: 64 days
ixamy days	2000	Tripoli: 60 days
		Zahleh: 56 days
		Hydrology
Rivers	2008	40 perennial and/or seasonal rivers and water courses
Total annual precipitation	2008	8,600 MCM
Total renewable water	2008	2,767 MCM

Category	Year	Statistics
	4 Wate	er Authorirties statistics
		Rivers and springs: 135
Rivers, springs and wells	2008	Wells: 668
		Exploited number of wells by Water Authority: 580
Wastewater	2008	Executed wastewater treatment plants: 33
		Subscriptions: 779,840
		New subscriptions: 10,845
Tap water subscriptions	2008	Installed counters: 54,749
		Number of installed gauges: 559,192
		Volume of charged water: 893,592 CM/day
Tap water daily consumption	2008	Subscribers: 780,841
Tap water daily consumption	2000	Quantity: 674.0 l/inhabitant/day
Human resources	2008	Total employees: 2,382 people
		Environment
Forest fires	2008	Total burnt area: 1,861 ha
		Agriculture
		Farmers: 655
		Number of villages where work was done: 362
		Reworked areas: 2,573 dounams
		Support walls: 67,651 sq. meters
		Irrigation channels: 2,350 m
Green Project activities	2008	Concrete tanks: 13,616 CM
Green Froject activities	2000	Vine columns: 3,680
		Tank perforation: 86,139 CM
		Fruitful Saplings: 18,981
		Fence: 19,264 m
		Modern irrigation: 63 dounams
		Paid amounts: 3,445,088 thousand LBP
		Total vegetable products: 1,118,487 million LBP
		Meats: 459,022 million LBP
Imports of agricultural products in	2008	Bran, meal and oxip of animals: 89,583 million LBP
value		Milk products: 338,923 million LBP
		Eggs: 620 million LBP
		Honey: 1,642 million LBP
		Total vegetable products: 219,782 million LBP Meats: 1,455 million LBP
Evenueta of a migultural meadurate in		Bran, meal and oxip of animals: 2,816 million LBP
Exports of agricultural products in value	2008	Milk products: 8,537 million LBP
varue		Eggs: 6,597 million LBP
		Honey: 406 million LBP
		Total vegetable products: 1,173,411 tons
		Meats: 103,282 tons
Imports of agricultural products in		Bran, meal and oxip of animals: 128,424 tons
quantities	2008	Milk products: 53,375 tons
		Eggs: 87 tons
		Honey: 162 tons
		Total vegetable products: 619,489 tons
		Meats: 1,131 tons
Exports of agricultural products in	2000	Bran, meal and oxip of animals: 13,864 tons
quantities	2008	Milk products: 1,111 tons
		Eggs: 10,377 tons
		Honey: 21 tons
Emits foreign to 1-	2000	Imports: 18,462 tons
Fruits foreign trade	2008	Exports: 324,844 tons
	2009	Imports: 132,834 tons
Vegetables foreign trade	2008	Exports: 189,533 tons

Category	Year	Statistics
		Industry
		Production: 5,823 thousand tons
Cement	2008	Delivery: 4,219 thousand tons
		Exports: 986 thousand tons
Bottled water, soda and juice		Production: 532 million liters
	2008 2008 2008 2008 2008 2008 2008 2008	Local sales: 483 million liters
Y 1 1	2000	Exports: 54 million liters
Industrial exports by product	2008	Exports: 2,994 million USD
Imports of industrial equipment and machinery	2008	Imports: 2083,299,884,950 LBP
	E	lectricité du Liban
Production	2009	Hydraulic: 67 million KWh
	2008	Thermal: 10,153 million KWh
Purchases	2009	Hydraulic: 306 million KWh
	2008	Thermal: 561 million KWh
Network consumption	2000	Hydraulic: 373 million KWh
	2008	Thermal: 10,769 million KWh
	Import	s of petroleum products
		Liquid gas: 58,933 tons
		Unleaded petrol 98 octane: 132,762 tons
Petroleum products	2008	Unleaded petrol 95 octane: 820,795 tons
		Kerosene for aircrafet: 202,429 tons
		Imoprted oil by the private sector (Diesel oil): 66,388 tons
Imported oil by the Ministry of Enegy	2008	For Electricité du Liban: 1,263,155 tons
and Water	2000	For the local market: 387,755
		By the private sector: 76,500 tons
Imported fuel oil	2008	By the Ministry of Energy and Water for Electricité du Liban:
amportou ruor on	2000	1,076,521 tons
n		Asphalt: 52,320 tons
Pe	troleum p	roducts wharehouses activity Oil octane 95: 1,488,366,858 liters
		Oil octane 98: 323,361,292 liters
		Mazout: 226,659,852 liters
Product withdrawal	2008	Kerosene for planes: 198,791,351 liters
1 Toduct withdrawai	2008	Kerosene for households: 1,210,086 liters
		Asphalt: 31,056,589 liters
		Liquid gas: 148,380,888 liters
	Hy	vdrocarbon stations
Hydrocarbon stations in Lebanon		By investor: 1,645
		Book industry
Establishments		Priniting houses: 165
	2000	Libraries: 364
	2008	Public libraries: 88
		Publishing houses: 251
Titles	2008	Exported: 323 titles
		Entrepreneurship
Business Register	2008	Total Number: 6,148 new establishments
Kafalat Basic	2009	Total approved contracts: 672
Kararat Dasic	2008	Total initial value of the credit: 106,086 million LBP
Kafalat Plus	2009	Total approved contracts: 236
Katatat Flus	2008	Total initial value of the credit: 62,872 million LBP
Innovation Program	2008	Total approved contracts: 3
inio vation i rogram	2000	Total initial value of the credit: 800 million LBP

Category	Year	Statistics
	Co	onstruction permits
		Areas: 14,282 thousand sq. m.
		Transactions: 12,325
		Engineers: 1,350
		Statement permits: 797
		Social contributions funds at the Order of Enigineers of Beirut:
		• Revenues: 26.5 billion LBP
		• Expenditures: 25.8 billion LBP
		End of service payments funds at the Order of Engineers of
		Beirut:
		• Revenues: 16.3 billion LBP
Ordre des Ingénieurs et des	2008	• Expenditures: 13.1 billion LBP
Architectes de Beyrouth	2000	Hospitalization and emergency cases and costs at the Order of
		Engineers in Beirut:
		• Surgeries and patients: 15,857,124 USD
		• Emergency: 757,545 USD
		Delivery cases and costs at the Order of Engineers of Beirut:
		Caesarean delivery: 884,752 USD
		Normal delivery: 768,362
		Cancer cases and costs at the Order of Engineers of Beirut:
		• Cancer cases: 3,612,614 USD
	••••••	Permits, apartments and areas in North Lebanon:
		• Permits: 1,041
		• Floors: 2,681
Order of Engineers and Architects in	2008	• Apartments: 3,158
Tripoli	2008	Area square meters: 1,786 thousand sq. meters
		Transactions: 1,377
		Engineers: 293
	R	eal estate Register
Sales, donations and successions	2008	Number: 85,025
Sales, dollations and successions	2008	Amount: 9,713,743 million LBP
Real estate mortgages	2008	Number: 11,583
Real estate mortgages	2008	Amount: 3,754,507 million LBP
Levied mortgages	2008	Number: 4,129
Levica moregages		Amount: 1,847,941 million LBP
Seizes	2008	Number: 5,275
Levied siezes	2008	Number: 165
Real estate	2008	Number: 250,882
Real estate transactions and contracts	2008	Number: 158,069
		Amount:
		• Main taxes: 612,061 million LBP
Taxes	2008	• Taxes paid by foreigners: 57,657 million LBP
		• Received taxes in sale contracts: 521,926 million LBP
		Received municipal taxes: 27,691 million LBP

Category	Year	Statistics
		Real-estate court
		Sales, donations and successions: 27,340
		Real estate mortgages: 32
N 1 6.	2000	Levied mortgages: 21
Number of transactions	2008	Seizes: 48
		Levied seizes: 14 Real estate: 16,008
		Transactions and contracts: 9,435
		Sales, donations and successions: 59,410 million LBP
		Real estate mortgages: 1,774 million LBP
		Levied mortgages: 518 million LBP
Amounts of transactions	2008	Main taxes: 4,049 million LBP
		Received taxes in sale contracts: 2,953 million LBP
		Received municipal tax: 41 million LBP
	For	eign trade by section
		Special imports: 24,335 billion LBP
Special foreign trade	2008	Special exports: 5,245 billion LBP
		Special trade deficit: 19,089 billion LBP
		General imports: 25,266
General foreign trade	2008	General exports: 6,716 billion LBP
		General tarde deficit: 18,550 billion LBP
Re-exportation	2008	279 billion LBP
Transit	2008	512 billion LBP
Customs revenues	2008	1,677 billion LBP
VAT revenues	2008	1,910 billion LBP
		Bank of Habitat
		Interviews number: 1,436
		Number of agreed interviews: 1,253
Bank of Habitat transactions	2008	Number of constituted files: 744
		Number of accepted credits: 710
		Accepted sums: 113,717 million LBP
	Publi	ic Housing Institution
Achievments till 2008	2008	Submitted applications: 40,120
	2000	Approved applications: 32,003
		Submitted applications: 6,430
Achievments	2008	Approved applications: 6,527
		Contracts: 6,135
Payments	2008	Amounts paid by banks: 508 billion LBP
1 ayments		Amounts paid by the Institution: 13 billion LBP
	Tourism	- Arrivals and departures
		All arrivals: 6,633,425
		• All Arabs: 5,850,337
		• Africa: 34,144
		• America: 176,647
Arrivals	2008	 Asia excluding Arab countries: 181,006
		• Europe: 347,495
		• Oceania: 42,294
		• Extra states: 1,502
		AU.1.
		All departures: 6,204,444
		• All Arabs: 5,438,768
		• Africa: 28,056
		• America: 176,158
Departures	2008	 Asia excluding Arab countries: 173,442
		• Europe: 346,255
		• Oceania: 41,789
		• Extra states: 976

Category	Year	Statistics
	Tourisr	n – Tourist sites visitors
		Total: 559,355
		• Baalbeck: 63,656
		• Byblos: 42,869
		Beiteddine: 49,052
		• Saida: 32,661
Tourist site visitors by site	2008	• Tyr: 3,818
Tourist site visitors by site	2008	• Faqra: 8,920
		• Tripoli: 4,539
		• Niha: 352
		National Musuem: 23,370
		• Jeita Grotto: 331,979
	Tourism -	- Hotels nights and clients
	- Vui ISIII -	Total: 635,110
		• All Arabs: 473,160
		• Africa: 8,213
		• America: 25,117
Total number of clients		Asia excluding Arab countries: 19,915
		• Europe: 99,963
		• Oceania: 8,602
		• Extra states: 160
		Total: 1,451,998
		• All Arabs: 1,026,669
		• Africa: 14,080
Tatal assault as a finishts		• America: 65,768
Total number of nights		Asia excluding Arab countries: 41,428
		• Europe: 288,204
		• Oceania: 15,675
		• Extra states: 174
		General average: 2.3
		• All Arabs: 2.2
		• Africa: 1.7
		• America: 2.6
Average nights per client		 Asia excluding Arab countries: 2.1
		• Europe: 2.9
		Oceania: 1.8
		• Extra states: 1.1
	Tran	sport – Sea transport
		Boats: 2,055
		Average boats per day: 69
		Hydrocarbon and cereals: 789,875 tons
		Others: 4,956,325 tons
		Imported and exported cargo: 5,746,200
		Daily bulletin number: 8,887
Componie de Certiere		Total Port revenues: 133,449,663 tons
Compagnie de Gestion et	2008	Disembarked containers: 178,341
d'Exploitation du Port de Beyrouth		Embarked containers: 177,333 Imported cars: 95,244
		Unloaded cargo: 4,905,554 tons
		Loaded cargo: 4,903,334 tons
		Unloaded animals: 216,863 living stock
		Disembarked tourists: 2,694
		Total free trade zone: 71,137 tons
		Total of transit trafic: 151,971 tons

Category	Year	Statistics
	Tran	sport – Sea transport
		Incoming ships: 454
		Capacity: 654,279 tons
		Incoming oil tanks: 61
Port of Tripoli	2008	Capacity: 704,962 tons
		Imported cargo: 666,489 tons
		Exported cargo: 258,178 tons
		Imported oil: 905,510 tons
		Imported cars: 8,963
		Incoming ships: 23
Port of Tyr	2008	Capacity: 31,491 tons Imported cargo: 4,300 tons
		Imported cars: 3,272
		Incoming ships: 89
		Capacity: 90,311 tons
		Incoming oil tanks: 13
		Capacity: 9,976 tons
Port of Saida	2008	Imported cargo: 78,959 tons
		Exported cargo: 48,845 tons
		Imported oil: 33,189 tons
		Imported cars and vehicles: 6,040
		Incoming ships: 44
		Capacity: 104,392 tons
Port of Jieh and Zahrani	2008	Incoming oil tanks: 86
		Capacity: 1,083,259 tons
		Imported cargo: 208,828 tons
		Exported cargo: 46,622 tons
		Imported oil: 1,395,915 tons
D. C. C. L. 1	2000	Incoming and outgoing oil tankers: 43
Port pf Jounieh	2008	Oil in tons: 678,978 tons
Lebanese trade ships GT of 1,000	2000	Number: 27 ships
tons and more	2008	Gross tons: 102,000 tons
	Tran	sport – Air transport
Aircrafts	2008	Landing: 22,658 planes
Aircraits	2008	Take-off: 22,620 planes
Overflights	2008	Commercial: 35,479
Overnights	2008	Private: 5,055
		Arrivals: 2,025,547 passengers
Passengers	2008	Departures: 2,014,013 passengers
		Transit: 45,774 passengers
Cargo	2008	Unloaded: 36,296,967 tons
Cargo	2008	Loaded: 31,321,350 tons
Mail	2008	Unloaded: 493,322 tons
Man	2008	Loaded: 483,866 tons
		Total length of aerodrom: 10,455 m
		Number of civil aircarft with 50 seats or less: 1
		Number of civil aircarft with 51 seats to 150 seats: 4
Air transport infrastructure and		Number of civil aircarft with 151 seats to 250 seats: 13
equipment equipment	2007	Total number of civil aircraft in service operating special,
equipment		ambulance, and business transport: 5
		Number of aircrafts for fly learning and practice belonging to
		national companies: 13
		Number of private aircraft for business: 6

Category	Year	Statistics
	Trans	sport – Road transport
		Average number of working buses: 310
5	2000	Trajects: 32,171
Public collective transport	2008	Covered Km: 1,510,153
		Total revenues: 878 million LBP
		Passengers: 1,648,318 Number of lanes: 10
Privata collective transport		Sum of buses per lane: 52,139
Private collective transport – Lebanese Commuting Company	2008	Sum of covered km per lane: 9,025,532
Lebanese Commuting Company		Employees in December: 606
		Private cars: 79,892
		Hiring cars: 1,128
		Private trucks: 9,572
		Hiring trucks: 379
New recorded vehicle stocking	2008	Private buses: 520
		Hiring buses: 440
		Motorcycles: 14,570
		Tractors: 57
		Public works: 401
		Collision
		• Accident: 1,680
		• Killed: 160
		• Injured: 1,494
		Material damage: 605
		Pedestrian
		Accident: 12
		Killed: 4
		• Injured: 8
		Material damage: 3
		• Material damage. 5
		Against object
		Accident: 2,374
		• Killed: 114
		• Injured: 2,827
		Material damage: 1,428
Road accidents in Lebanon	2008	
	2000	Sliding
		Accident: 115
		• Killed: 9
		• Injured: 11
		Material damage: 64
		Car turn
		Accident: 296
		• Killed: 46
		• Injured: 350
		Material damage: 104
		muonia damago. 107
		Total
		Accident: 4,477
		• Killed: 333
		• Injured: 4,790
		Material damage: 2,204

Category	Year	Statistics
		Transport – Post
		Incoming mail and parcels: 403,847 Kg
		• Incoming mail: 330,446 Kg
		• Incoming parcels: 73,400 Kg
Liban post	2008	Outgoing mail and parcel: 466,202 Kg
		Outgoing mail: 367,923 Kg
		Outgoing parcels: 35,204 Kg
77	110	
Fin	nancial Sect	tor – Central Bank of Lebanon Assets: 60,420 billion LBP
		Foreign assets: 37,829 billion LBP
		• Claims on the private sector: 305billion LBP
		Loans to banks: 1,543 billion LBP Loans to public sector: 362 billion LBP
		Loans to public sector: 362 billion LBP Securities portfolio: 12,023 billion LBP
		• Securities portfolio: 13,933 billion LBP
		• Fixed assets: 409 billion LBP
		Unclassified assets: 6,038 billion LBP
		Liabilities: 60,420 billion LBP
Balance Sheet of Central Bank of Lebanon (December)	2000	Currency in circulation outside BDL: 2,498 billion LBF
	2008	Commercial banks deposits: 36,193 billion LBP
		 Deposits of financial institutions: 1,314 billion LBP
		 Liabilities to the private sector: 28 billion LBP
		 Liabilities to the public sector: 6,995 billion LBP
		 Valuation adjustment: 3,602 billion LBP
		• Securities other than shares: 3,015 billion LBP
		Foreign liabilities: 671 billion LBP
		• Special long term liabilities: 2,682 billion LBP
		Capital accounts: 2,411 billion LBP
		Uncliassified liabilities: 1,011 billion LBP
		Assets: 142,090 billion LBP
		• Reserves: 39,113 billion LBP
		• Claims on private sector: 31,750 billion LBP
		Claims on public sector: 38,314 billion LBP
		• Foreign assets: 28,834 billion LBP
		• Fixed assets: 3,695 billion LBP
Consolidated balance Sheet of		Unclassified assets: 383 billion LBP
commercial banks at the end of period	1 2008	
(December)		Liabilities: 142,090 billion LBP
		Resident private sector deposits: 99,908 billion LBP
		Public sector deposits: 1,331 billion LBP
		• Foreign liabilities: 23,834 billion LBP
		Bonds: 93 billion LBP
		Capital accounts: 10,705 billion LBP
		Unclassified liabilities: 6,218 billion LBP

Category	Year	Statistics
Fin	ancial Sect	tor - Central Bank of Lebanon
		Money: 4,269 billion LBP Quasi-money: 91,155 billion LBP
		Bonds: 82 billion LBP
		Treasury bills held by non banking sector: 5,906 billion LBP
		M1: 4,269 billion LBP
Monetary situation (December)	2008	M2: 37,325 billion LBP
Wolletary situation (December)	2008	M3: 103,506 billion LBP
		M4: 109,412 billion LBP
		Foreign assets – Net: 42,169 billion LBP Net claims on the public sector: 39,243 billion LBP
		Claims on the private sector: 39,243 billion LBP
		Other items net: -11,389 billion LBP
		In LBP
		• Number: 3,377,000
		• Value: 14,091 billion LBP
		In USD
		• Number: 8,041,000
		• Value: 42,071 million USD
Banks clearings	2008	In euro
		• Number: 86,000
		• Value: 1,039 million euros
		, , , , , , , , , , , , , , , , , , ,
		In sterling pound
		• Number: 2,000
		Value: 41 million euros
		Treasury bonds
		• Issue: 1,057 billion LBP
reasury bonds (December)	2008	Reimbursment: 883billion LBP
		• In circulation at the end of period: 37,644 billion LBP
		Total: 37,644 billion LBP
		Banque du Liban: 23,781 billion LBP
Tuo o o uma hillo har o uho o miho m		Banks: 8,180 billion LBP
Treasury bills by subscriber (December)	2008	• Financial institutions: 101 billion LBP
(December)		• Public administrations: 4,852 billion LBP
		Public: 730 billion LBP
		Residents' deposits: 99,908 billion LBP
Private sector deposits in commercial		Non Residents' deposits: 17,345 billion LBP
banks (December)	2008	Total deposits in LBP: 35,676 billion LBP
(December)		Total deposits in foreign currencies: 81,576 billion LBP
Centrale des Risques (December)	2008	Dollarization rate of private sector deposits: 69.60% Requests of information at Centrale des Risques per unit: 7,626
Centrale des Kisques (December)	2008	Documentary L/Cs
		Open credits
		o Imports: 467 billion LBP
		o Exports: 603 billion LBP
		Used credits
		o Imports: 511 billion LBP
		Exports: 422 billion LBP
Financing imports and avnorts		Outstanding credits at the end of period Imports, 1,265 billion LPP
Financing imports and exports (December)	2008	 Imports: 1,265 billion LBP Exports: 2,420 billion LBP
		•
		Bills for collection Inward hills (imports): 187 hillion LBP
		 Inward bills (imports): 187 billion LBP Outward bills (Exports): 586 billion LBP
		Outward offis (Exports). 380 offinor LBF Outstanding bills at the end of period
		o Imports: 170 billion LBP
		Exports: 588 billion LBP
		O Exports. 500 union Edi

Financial Sector - Central Bank of Lebanon ATMs (December) 2008 Total: 1,140 ATMs Point of sales: \$2,778 Number of outstanding payments cards: 1,563,958 Trade and services: 195,153 billion LBP Construction and transactions: 71,476 billion LBP Industry: 61,905 billion LBP Personal loans: 94,364 billion LBP Financial intermediation: 29,420 billion LBP Agriculture: 4,780 billion LBP Other sectors: 18,519 billion LBP Financial Sector - Association of Banks in Lebanon Total: 64 Expenditures: 8,103 billion LBP Net profits: 1,281 billion LBP Net profits: 1,281 billion LBP Number of employees: 18,632 Salaries and allowances: 28, 81 billion LBP Family allowances: 28, 81 billion LBP End-of service compensations: 156,2 billion LBP Health allowances: 44,4 billion LBP Other indemnities: 193,7 billion LBP Average monthly salary with all its compensations: 4,496 LBP Financial Sector - Beirut Stock Exchange Total exchanged shares: 105,517,848 Value of total exchanged shares: 11,710,414,893 USD Market capitalization: 9,609,000,000 USD Trading days: 240 Number of deals: 43,077 Daily average value: 7,126,729 USD Daily average shares: 179 deals Financial Sector - MIDCLEAR Members: 101 Companies: 137 Shareholders: 22,714 Value of traded and cleared bonds	
Payments cards (December) Point of sales: 82,778 Number of outstanding payments cards: 1,563,958 Trade and services: 195,153 billion LBP Construction and transactions: 71,476 billion LBP Industry: 61,905 billion LBP Personal loans: 94,364 billion LBP Financial intermediation: 29,420 billion LBP Agriculture: 4,780 billion LBP Construction and transactions: 71,476 billion LBP Financial intermediation: 29,420 billion LBP Construction and transactions: 71,476 billion LBP Financial intermediation: 29,420 billion LBP Construction of Banks in Lebanon Total: 64 • Commercial banks: 52 • Business banks: 12 Expenditures: 8,103 billion LBP Revenues: 9,384 billion LBP Net profits: 1,281 billion LBP Net profits: 1,281 billion LBP Number of employees: 18,632 Salaries and allowances: 28, billion LBP Financial Sector of employees: 18,632 Salaries and allowances: 28, billion LBP Financial Sector of employees: 18,632 Salaries and allowances: 38, billion LBP Health allowances: 38, billion LBP Health allowances: 34, 44, billion LBP Average monthly salary with all its compensations: 4,496 LBP Financial Sector of beirut Stock Exchange Total exchanged shares: 105,517,848 Value of total exchanged shares: 11,710,414,893 USD Market capitalization: 9,609,000,000 USD Trading days: 240 Number of deals: 43,077 Daily average shares: 439,658 Daily average shares: 17126,729 USD Daily average shares: 17126,729 USD Daily average shares: 37,516,000,000,000 USD Value elsewite 3, 200,000,000 USD	
Number of outstanding payments cards: 1,563,958 Trade and services: 195,153 billion LBP	
Trade and services: 195,153 billion LBP Construction and transactions: 71,476 billion LBP Industry: 61,905 billion LBP Personal loans: 94,564 billion LBP Financial intermediation: 29,420 billion LBP Other sectors: 18,519 billion LBP Financial intermediation: 29,420 billion LBP Other sectors: 18,519 billion LBP Other sectors: 18,519 billion LBP Financial Sector – Association of Banks in Lebanon Total: 64 • Commercial banks: 52 • Business banks: 12 Expenditures: 8,103 billion LBP Net profits: 1,281 billion LBP Net profits: 1,281 billion LBP Net profits: 1,281 billion LBP Number of employees: 18,632 Salaries and allowances: 58.2.2 billion LBP Family allowances: 28.8 billion LBP End-of service compensations: 156.2 billion LBP Other indemnities: 193,7 billion LBP Average monthly salary with all its compensations: 4,496 LBP Financial Sector – Beirut Stock Exchange Total exchanged shares: 10,5,517,848 Value of total exchanged shares: in: 1,710,414,893 USD Market capitalization: 9,609,000,000 USD Trading days: 240 Number of deals: 43,077 Daily average shares: 439,658 Daily average value: 7,126,729 USD Daily average: 179 deals Financial Sector – MIDCLEAR Members: 101 Companies: 137 Shareholders: 22,714 Value: 1,7010,384,896 USD Value of traded and cleared bonds.	
Banks Pinance Banks employees Banks em	
Bnak loans to economic sectors 2008	
Bnak loans to economic sectors 2008 Personal loans: 94,364 billion LBP Financial intermediation: 29,420 billion LBP Agriculture: 4,780 billion LBP Other sectors: 18,519 billion LBP Banks	
Financial intermediation: 29,420 billion LBP Agriculture: 4,780 billion LBP Other sectors: 18,519 billion LBP Financial Sector — Association of Banks in Lebanon Total: 64 Banks 2008 Expenditures: 8,103 billion LBP Revenues: 9,334 billion LBP Revenues: 9,345 billion LBP Revenues: 9,345 billion LBP Revenues: 1,281 billion LBP Revenues: 1,281 billion LBP Revenues: 1,281 billion LBP Family allowances: 24,4 billion LBP Revenues: 1,281 billion LBP Financial Sector - Beirut Stock Exchange Financial Sector - Beirut Stock Exchange Financial Sector - Beirut Stock Exchange Trading days: 240 Number of deals: 43,077 Daily average shares: 439,658 Companies: 137 Shareholders: 22,714 Value: 1,7010,384,896 USD Value of traded and algored bonds Value of traded and algored bonds	
Agriculture: 4,780 billion LBP Other sectors: 18,519 billion LBP Financial Sector - Association of Banks in Lebanon Total: 64 • Commercial banks: 52 • Business banks: 12 Expenditures: 8,103 billion LBP Revenues: 9,384 billion LBP Net profits: 1,281 billion LBP Net profits: 1,281 billion LBP Number of employees: 18,632 Salaries and allowances: 582.2 billion LBP Family allowances: 28.8 billion LBP Family allowances: 28.8 billion LBP Health allowances: 44.4 billion LBP Other indemnities: 193.7 billion LBP Average monthly salary with all its compensations: 4,496 LBP Financial Sector - Beirut Stock Exchange Total exchanged shares: 105,517,848 Value of total exchanged shares in: 1,710,414,893 USD Market capitalization: 9,609,000,000 USD Trading days: 240 Number of deals: 43,077 Daily average shares: 439,658 Daily average value: 7,126,729 USD Daily average: 179 deals Financial Sector - MIDCLEAR Members: 101 Companies: 137 Shareholders: 22,714 Value: 6,700,000,700,000 USD Value of traded and closured bands. Value of traded and closured bands. Value closured: 430,076, 702, USD	
Sector - Association of Banks in Lebanon	
Banks Pinance 2008 Expenditures: 8,103 billion LBP Revenues: 9,384 billion LBP Revenues: 9,384 billion LBP Net profits: 1,281 billion LBP Net profits: 1,281 billion LBP Number of employees: 18,632 Salaries and allowances: 582.2 billion LBP Family allowances: 28.8 billion LBP Family allowances: 28.8 billion LBP Family allowances: 28.8 billion LBP Family allowances: 44.4 billion LBP Health allowances: 44.4 billion LBP Average monthly salary with all its compensations: 4,496 LBP Financial Sector – Beirut Stock Exchange Total exchanged shares: 105,517,848 Value of total exchanged shares in: 1,710,414,893 USD Market capitalization: 9,609,000,000 USD Trading days: 240 Number of deals: 43,077 Daily average shares: 439,658 Daliy average shares: 439,658 Daliy average shares: 101 Financial Sector – MIDCLEAR Members: 101 General data 2008 Companies: 137 Shareholders: 22,714 Value: 1,7010,384,896 USD Value: 1,7010,384,896 USD Value: 1,7010,384,896 USD	
Banks Finance 2007 Expenditures: 8,103 billion LBP Revenues: 9,384 billion LBP Net profits: 1,281 billion LBP Net profit after tax: 1,281 billion LBP Number of employees: 18,632 Salaries and allowances: 582.2 billion LBP Family allowances: 28.8 billion LBP Family allowances: 28.8 billion LBP Family allowances: 44.4 billion LBP Other indemnities: 193.7 billion LBP Health allowances: 44.4 billion LBP Other indemnities: 193.7 billion LBP Average monthly salary with all its compensations: 4,496 LBP Financial Sector – Beirut Stock Exchange Total exchanged shares: 105,517,848 Value of total exchanged shares in: 1,710,414,893 USD Market capitalization: 9,609,000,000 USD Trading days: 240 Number of deals: 43,077 Daily average shares: 439,658 Daliy average value: 7,126,729 USD Daily average value: 7,126,729 USD Daily average: 179 deals Financial Sector – MIDCLEAR Members: 101 Companies: 137 Shareholders: 22,714 Value: 1,7010,384,896 USD	
Banks Finance Banks Finance 2007 Banks Finance 2007 Banks Finance 2007 Banks Finance 2008 Banks Finance 2007 Banks Finance 2008 Banks Finance 2008 Banks Finance 2008 Banks Finance 2008 Banks employees 2008 Financial Sector - Beirut Stock Exchange 2008 Total exchanged shares: 105,517,848 Value of total exchanged shares in: 1,710,414,893 USD Market capitalization: 9,609,000,000 USD Trading days: 240 Number of deals: 43,077 Daily average shares: 439,658 Daliy average value: 7,126,729 USD Daily average value: 7,126,729 USD Daily average: 179 deals Financial Sector - MIDCLEAR Members: 101 Companies: 137 Shareholders: 22,714 Value: 1,7010,384,896 USD Value of traded and algored bonds	
Banks Finance 2007 Expenditures: 8,103 billion LBP Revenues: 9,384 billion LBP Net profits: 1,281 billion LBP Net profit after tax: 1,281 billion LBP Number of employees: 18,632 Salaries and allowances: 582.2 billion LBP Family allowances: 28.8 billion LBP Family allowances: 28.8 billion LBP End-of service compensations: 156.2 billion LBP Health allowances: 44.4 billion LBP Other indemnities: 193.7 billion LBP Average monthly salary with all its compensations: 4,496 LBP Financial Sector – Beirut Stock Exchange Total exchanged shares: 105,517,848 Value of total exchanged shares in: 1,710,414,893 USD Market capitalization: 9,609,000,000 USD Trading days: 240 Number of deals: 43,077 Daily average shares: 439,658 Daliy average value: 7,126,729 USD Daily average: 179 deals Financial Sector – MIDCLEAR Members: 101 General data 2008 Companies: 137 Shareholders: 22,714 Value of traded and algored bonds Value of traded and algored bonds Value pelegrat; 3,409,760,792 USD	
Banks Finance 2007 Revenues: 9,384 billion LBP Net profits: 1,281 billion LBP Net profit after tax: 1,281 billion LBP Number of employees: 18,632 Salaries and allowances: 582.2 billion LBP Family allowances: 28.8 billion LBP End-of service compensations: 156.2 billion LBP Health allowances: 44.4 billion LBP Other indemnities: 193.7 billion LBP Average monthly salary with all its compensations: 4,496 LBP Financial Sector – Beirut Stock Exchange Total exchanged shares: 105,517,848 Value of total exchanged shares in: 1,710,414,893 USD Market capitalization: 9,609,000,000 USD Trading days: 240 Number of deals: 43,077 Daily average shares: 439,658 Daily average value: 7,126,729 USD Daily average value: 7,126,729 USD Daily average: 179 deals Financial Sector – MIDCLEAR Members: 101 General data 2008 Companies: 137 Shareholders: 22,714 Value: 1,7010,384,896 USD	
Banks Finance 2007 Revenues: 9,384 billion LBP Net profits: 1,281 billion LBP Net profit after tax: 1,281 billion LBP Number of employees: 18,632 Salaries and allowances: 582.2 billion LBP Family allowances: 28.8 billion LBP End-of service compensations: 156.2 billion LBP Health allowances: 44.4 billion LBP Other indemnities: 193.7 billion LBP Average monthly salary with all its compensations: 4,496 LBP Financial Sector – Beirut Stock Exchange Total exchanged shares: 105,517,848 Value of total exchanged shares in: 1,710,414,893 USD Market capitalization: 9,609,000,000 USD Trading days: 240 Number of deals: 43,077 Daily average shares: 439,658 Daily average value: 7,126,729 USD Daily average value: 7,126,729 USD Daily average: 179 deals Financial Sector – MIDCLEAR Members: 101 General data 2008 Companies: 137 Shareholders: 22,714 Value: 1,7010,384,896 USD	
Banks Finance Net profits: 1,281 billion LBP Net profit after tax: 1,281 billion LBP Number of employees: 18,632 Salaries and allowances: 582.2 billion LBP Family allowances: 28.8 billion LBP End-of service compensations: 156.2 billion LBP End-of service compensations: 156.2 billion LBP Health allowances: 44.4 billion LBP Other indemnities: 193.7 billion LBP Average monthly salary with all its compensations: 4,496 LBP Financial Sector – Beirut Stock Exchange Total exchanged shares: 105,517,848 Value of total exchanged shares in: 1,710,414,893 USD Market capitalization: 9,609,000,000 USD Trading days: 240 Number of deals: 43,077 Daily average shares: 439,658 Daliy average value: 7,126,729 USD Daily average: 179 deals Financial Sector – MIDCLEAR Members: 101 General data 2008 Walve of traded and cleared bonds Valve of traded and cleared bonds Valve of traded and cleared bonds	
Net profits: 1,281 billion LBP Net profit after tax: 1,281 billion LBP Number of employees: 18,632 Salaries and allowances: 582.2 billion LBP Family allowances: 28.8 billion LBP Family allowances: 28.8 billion LBP End-of service compensations: 156.2 billion LBP Health allowances: 44.4 billion LBP Other indemnities: 193.7 billion LBP Average monthly salary with all its compensations: 4,496 LBP Financial Sector – Beirut Stock Exchange Total exchanged shares: 105,517,848 Value of total exchanged shares in: 1,710,414,893 USD Market capitalization: 9,609,000,000 USD Trading days: 240 Number of deals: 43,077 Daily average shares: 439,658 Daliy average value: 7,126,729 USD Daily average: 179 deals Financial Sector – MIDCLEAR Members: 101 General data 2008 Value: 1,7010,384,896 USD Value: 1,7010,384,896 USD Value cleared: 3, 400,769,700 USD	
Number of employees: 18,632 Salaries and allowances: 582.2 billion LBP Family allowances: 28.8 billion LBP End-of service compensations: 156.2 billion LBP Health allowances: 44.4 billion LBP Other indemnities: 193.7 billion LBP Average monthly salary with all its compensations: 4,496 LBP Financial Sector – Beirut Stock Exchange Total exchanged shares: 105,517,848 Value of total exchanged shares in: 1,710,414,893 USD Market capitalization: 9,609,000,000 USD Trading days: 240 Number of deals: 43,077 Daily average shares: 439,658 Daliy average value: 7,126,729 USD Daily average: 179 deals Financial Sector – MIDCLEAR Members: 101 Companies: 137 Shareholders: 22,714 Value: 1,7010,384,896 USD Value: 1,7010,384,896 USD	
Salaries and allowances: 582.2 billion LBP Family allowances: 28.8 billion LBP End-of service compensations: 156.2 billion LBP Health allowances: 44.4 billion LBP Other indemnities: 193.7 billion LBP Average monthly salary with all its compensations: 4,496 LBP Financial Sector – Beirut Stock Exchange Total exchanged shares: 105,517,848 Value of total exchanged shares in: 1,710,414,893 USD Market capitalization: 9,609,000,000 USD Trading days: 240 Number of deals: 43,077 Daily average shares: 439,658 Daliy average value: 7,126,729 USD Daily average: 179 deals Financial Sector – MIDCLEAR Members: 101 Companies: 137 Shareholders: 22,714 Value: 1,7010,384,896 USD Value: 1,7010,384,896 USD	
Banks employees 2008 End-of service compensations: 156.2 billion LBP Health allowances: 44.4 billion LBP Other indemnities: 193.7 billion LBP Average monthly salary with all its compensations: 4,496 LBP Financial Sector – Beirut Stock Exchange Total exchanged shares: 105,517,848 Value of total exchanged shares in: 1,710,414,893 USD Market capitalization: 9,609,000,000 USD Trading days: 240 Number of deals: 43,077 Daily average shares: 439,658 Daliy average value: 7,126,729 USD Daily average: 179 deals Financial Sector – MIDCLEAR Members: 101 Companies: 137 Shareholders: 22,714 Value of traded and cleared bonds Value of traded and cleared bonds Value cleared: 3, 420,760,700 USD	
Banks employees 2008 End-of service compensations: 156.2 billion LBP Health allowances: 44.4 billion LBP Other indemnities: 193.7 billion LBP Average monthly salary with all its compensations: 4,496 LBP Financial Sector – Beirut Stock Exchange Total exchanged shares: 105,517,848 Value of total exchanged shares in: 1,710,414,893 USD Market capitalization: 9,609,000,000 USD Trading days: 240 Number of deals: 43,077 Daily average shares: 439,658 Daliy average value: 7,126,729 USD Daily average: 179 deals Financial Sector – MIDCLEAR Members: 101 Companies: 137 Shareholders: 22,714 Value of traded and cleared bonds	
Health allowances: 44.4 billion LBP Other indemnities: 193.7 billion LBP Average monthly salary with all its compensations: 4,496 LBP Financial Sector – Beirut Stock Exchange Total exchanged shares: 105,517,848 Value of total exchanged shares in: 1,710,414,893 USD Market capitalization: 9,609,000,000 USD Trading days: 240 Number of deals: 43,077 Daily average shares: 439,658 Daliy average value: 7,126,729 USD Daily average: 179 deals Financial Sector – MIDCLEAR Members: 101 General data 2008 General data 2008 Companies: 137 Shareholders: 22,714 Value: 1,7010,384,896 USD Value of traded and cleared bonds Value of traded and cleared bonds Value of traded and cleared bonds	
Health allowances: 44.4 billion LBP Other indemnities: 193.7 billion LBP Average monthly salary with all its compensations: 4,496 LBP Financial Sector – Beirut Stock Exchange Total exchanged shares: 105,517,848 Value of total exchanged shares in: 1,710,414,893 USD Market capitalization: 9,609,000,000 USD Trading days: 240 Number of deals: 43,077 Daily average shares: 439,658 Daliy average value: 7,126,729 USD Daily average: 179 deals Financial Sector – MIDCLEAR Members: 101 General data 2008 Financial Sector = MIDCLEAR Members: 101 Companies: 137 Shareholders: 22,714 Value of traded and cleared bonds Value alegred: 3,420,769,702 USD	
Average monthly salary with all its compensations: 4,496 LBP Financial Sector – Beirut Stock Exchange Total exchanged shares: 105,517,848 Value of total exchanged shares in: 1,710,414,893 USD Market capitalization: 9,609,000,000 USD Trading days: 240 Number of deals: 43,077 Daily average shares: 439,658 Daliy average value: 7,126,729 USD Daily average: 179 deals Financial Sector – MIDCLEAR Members: 101 Companies: 137 Shareholders: 22,714 Value: 1,7010,384,896 USD Value cleared: 3,420,769,702 USD	
LBP	000
Beirut Stock Exchange Beirut Stock Exchange Beirut Stock Exchange 2008 Beirut Stock Exchange 2008 Beirut Stock Exchange 2008 Beirut Stock Exchange 2008 Trading days: 240 Number of deals: 43,077 Daily average shares: 439,658 Daliy average value: 7,126,729 USD Daily average: 179 deals Financial Sector – MIDCLEAR Members: 101 Companies: 137 Shareholders: 22,714 Value: 1,7010,384,896 USD Value of traded and cleared bonds Value cleared: 3,420,769,702 USD	000
Total exchanged shares: 105,517,848 Value of total exchanged shares in: 1,710,414,893 USD Market capitalization: 9,609,000,000 USD Trading days: 240 Number of deals: 43,077 Daily average shares: 439,658 Daliy average value: 7,126,729 USD Daily average: 179 deals Financial Sector – MIDCLEAR Members: 101 Companies: 137 Shareholders: 22,714 Value: 1,7010,384,896 USD Value cleared: 3,420,769,793 USD	
Beirut Stock Exchange 2008 Beirut Stock Exchange 2008 Trading days: 240 Number of deals: 43,077 Daily average shares: 439,658 Daliy average value: 7,126,729 USD Daily average: 179 deals Financial Sector – MIDCLEAR Members: 101 Companies: 137 Shareholders: 22,714 Value: 1,7010,384,896 USD Value cleared: 3,420,769,702 USD	
Beirut Stock Exchange 2008 Market capitalization: 9,609,000,000 USD Trading days: 240 Number of deals: 43,077 Daily average shares: 439,658 Daliy average value: 7,126,729 USD Daily average: 179 deals Financial Sector – MIDCLEAR Members: 101 General data 2008 Companies: 137 Shareholders: 22,714 Value: 1,7010,384,896 USD Value cleared: 3,420,769,793 USD	
Beirut Stock Exchange 2008 Trading days: 240 Number of deals: 43,077 Daily average shares: 439,658 Daliy average value: 7,126,729 USD Daily average: 179 deals Financial Sector – MIDCLEAR Members: 101 General data 2008 Companies: 137 Shareholders: 22,714 Value: 1,7010,384,896 USD Value cleared: 3,420,769,793 USD	
Number of deals: 43,077 Daily average shares: 439,658 Daliy average value: 7,126,729 USD Daily average: 179 deals Financial Sector – MIDCLEAR Members: 101 General data 2008 Companies: 137 Shareholders: 22,714 Value: 1,7010,384,896 USD Value cleared: 3,420,769,793 USD	
Daliy average value: 7,126,729 USD Daily average: 179 deals Financial Sector – MIDCLEAR Members: 101 General data 2008 Companies: 137 Shareholders: 22,714 Value: 1,7010,384,896 USD Value of traded and elegand bands Value elegand: 3,420,769,702 USD	
Daily average: 179 deals Financial Sector – MIDCLEAR Members: 101 General data 2008 Companies: 137 Shareholders: 22,714 Value: 1,7010,384,896 USD Value of traded and cleared bands Value alegred: 3,420,769,702 USD	
Financial Sector - MIDCLEAR Members: 101	
Members: 101 General data 2008 Companies: 137 Shareholders: 22,714 Value: 1,7010,384,896 USD Value of traded and cleared bands Value elegand: 3,420,769,702 USD	
General data 2008 Companies: 137 Shareholders: 22,714 Value: 1,7010,384,896 USD Value of traded and cleared bands Value cleared: 3,420,769,792 USD	
Shareholders: 22,714 Value: 1,7010,384,896 USD Value of traded and cleared bands Value cleared: 3,420,760,702 USD	
Value: 1,7010,384,896 USD Value of traded and cleared bands Value of traded and cleared bands Value of traded and cleared bands	
Value of traded and cleared bands Value cleared: 2 420 760 702 USD	
Value of traded and cleared nodes Value deared: 3 // /II /NO /U / I (SI)	
through MIDCLEAR 2008 Value Cleared: 5,420,709,792 USD Management of Registrar's: Market value of	shares.
11,732,243,287 USD	silaics.
Total assets (December) 2008 Total assets under custody: 25.23 billion LBP	
Financial Sector – Money Exchange	
Establishments 2008 Number: 384	777
Public finance – Ministry of Finance	
Revenues: 9,794,988 million LBO	
Expenditures: 10 983 537 million I RP	
Budget transactions 2008 Experient tales: 10,703,357 million LBP Budget deficit: -1,188,549 million LBP	
Budget primary surplus: 4,115,881 million LBP	
Resources: 757, 813 million LBP	
Withdrawals: 3,973,259 million LBP	
Total Treasury deficit: -3,215,446 million LBP	
Treasury transactions 2008 Total cash in: 10,552,801 million LBP	
Total cash out: 14,956,796 million LBP	
Total cash deficit: -4,403,995 million LBP	
Total primary surplus: 900,435 million LBP	177

Category	Year	Statistics
		Education
		Pre-school: 150,280
Number of students by education	2007	Elementary: 445,240
cycle	/2008	Intermediate: 191,181
		Secondary: 120,510
Number of students by education	2007/	Public: 301,380
sector	2008	Free private: 126,391
		Private: 479,440
Number of students by education	2007/	French: 567,081
language	2008	English: 341,120
	2007/	Public: 39,376
Teachers by sector	2008	Free private: 6,605
		Private: 41,827
Too show her loved status	2007/	Employee: 56,055
Teachers by legal status	2008	Contractual: 29,818
		Volunteer: 1,935s by cycle
Cabaala har arrala	2007/	Elementary: 767
Schools by cycle	2008	Intermediary: 1,230
		Secondary: 733
Cahaala by gaatan	2007/	Public: 1,385
Schools by sector	2008	Free private: 374 Private: 1,046
		French: 1,555
Sahaala bu faraign languaga	2007/	English: 612
Schools by foreign language	2008	French-English: 638
		official schools: 97
		2,2,3,3,4,6,5,6,7,7,7,7,7,7,7,7,7,7,7,7,7,7,7,7,7
		• Teachers: 10,394
	2007/	Total official diplomas: 40,253
Vocational education	2007/	Private schools: 365
	2000	• Managers: 457
		• Teachers: 7,035
		•
		• Total official diplomas: 62,285
		Students: 167,165
Higher education	2007/	Managers: 5,064
ingher education	2008	Professors: 14,608
		Health
		Hospitals: 139
		Beds: 12,829
D: 1 1 1 1	2000	Employees: 25,104
Private hospitals	2008	Pharmacists: 163
		Laboratory staff: 903
		Nurses: 8,832
		Hospitals
		• Private: 131
		• Public: 23
Hospitals related to the Ministry of	2000	7 4010. 25
Public Health by contracts	2008	Subsidized admissions
		• Private: 151,735
		• Public: 66,774
		3,000
		Measles: 24
		Pulmonary 1B: 199
Selected morbidity indicators	2008	Pulmonary TB: 199 Tetanus: 2
Selected morbidity indicators	2008	

Category	Year	Statistics
		Health
		Vaccine preventable diseases: 594
Reported cases	2008	Food and water borne diseases: 1,998
		Other diseases: 360
		Number of cases: 116
		• HIV carrier: 30
		• AIDS: 35
		• Unspecified: 51
		Gender (incident cases): 116
		• Male: 98
		• Female: 16
		• Unspecified: 2
		Cumulative number of cases: 1,172
		HIV carrier: 473
		• AIDS: 468
		• Unspecified: 231
		Gender (incident cases): 1,172
		• Male: 960
		• Female: 210
		Unspecified: 2
		Distribution cases by age atmesture, 1 172
		Distribution cases by age structure: 1,172 • < 31 years: 198
HIV/AIDS incidence prevalence	2008	21 70 501
indicators	2008	31-50 years: 604> 50 years: 305
		• Unspecified: 66
		Chapterned. 00
		Mode of transmission: 1,172
		Sexual relationship: 792
		Blood transfusion: 4
		• Intra venus drug usage: 62
		• Mother to fetus: 23
		• Infected ustensils: 26
		• Unspecified: 265
		Sexual behavior:
		Homosexual-Normal: 641
		• Bisexual: 56
		Homosexual: 206
		• Unspecified: 268
		Travel behavior of cases: 1,172
		• Non traveler: 543
		• Traveler: 466
		• Unspecified: 163

Category	Year	Statistics
	Insura	nce and reinsurance
Insurance companies	2007	Number of companies by branch: 187
msurance companies	2007	All licensed companies (amy brach): 54
		Total Written premiums: 776,255,000 USD
		Total claim paid: 320,136,000 USD
I		Total ceded premiums: 145,744,000 USD
Insurance sector consolidated progress report	2007	Total net profits: 47,220,000 USD Total assets: 1,901,581,000 USD
progress report		Total technical reserves: 1,153,369,000 USD
		Total owners' equity: 448,742,000 USD
		Total capitals equity: 253,739,000 USD
		Total assets: 1,901,580,667 USD
		• Unpaid capital: 2,487,562 USD
		• Intangible assests: 1,395,283 USD
		• Investments: 1,134,097,881 USD
		• Unit-linked contracts investments: 308,857,524 USD
	2007	• Reinsurance share in technical reserves (Life): 68,101,724 USD
Consolidated assets of the insurance sector		• Reinsurance share in technical reserves (Non-life): 79,105,158 USD
		Receivable under direct business: 132,038,094 USD
		 Receivable under reinsurance contracts: 26,507,396 USD
		• Other assets: 34,747,964 USD
		Other receivables: 68,770,673 USD
		• Adjustments items: 44,471,408 USD
		Total liabilities: 1,901,580,667 USD
		• Shareholders' equity: 448,741,846 USD
	2007	• Low priority debts: 2,350,652 USD
		• Life technical reserves (on gross basis): 499,176,793 USD
		 Non-life technical reserves (on gross basis): 344,977,889 USD
		• Unit-linked technical reserve: 309,214,102 USD
Consolidated liabilities of the		 Provisions for risks and charges: 22,507,667 USD
insurance sector		Debt for funds held under reinsurance treaties:
insurance sector		14,064,950 USD
		 Liabilities under direct and indirect business:
		12,944,785 USD
		• Liabilities under reinsurance contracts: 51,420,277
		USD - Debter 48 274 144 USD
		• Debts: 48,274,144 USD
		 Other liabilities: 137,080,226 USD Adjustment items: 10,827,800 USD
		Aujustinent nems. 10,027,000 USD
		Premiums and similar revenues: 740,381,730 USD
Consolidated income statement of the insurance sector	2007	Net investment income (Life and non-life): 58,947,791 USD Net investment income (Unit-linked) – Unrealized gain/losses:
		6,824,333 USD
		Claims expenses/benefits: -325,244,117 USD Change in technical reserves (on gross basis): -142,489,371
		USD
		Policyholders' dividend: -664,999 USD
		Net reinsurance income: -48,966,284 USD
		General insurance expense: -235,440,226 USD
		Net income life, non-life, and unit linked: 53,348,857 USD
		Income tax: 10,677,940 USD
		Net income after tax: 47,220,658 USD

Category	Year	Statistics
	Insura	nce and reinsurance
		Loss ratio: Claims incurred/earned gross premiums: -54%
		Ommission ratio: acquisition cost/earned goss premiums: -19%
		Reinsurance ratio: Re-insurance results/earned gorss premiums:
		-8%
Consolidated income statement of		Expense ratio: other general expenses/earned gross premiums:
the insurance sector - Ratios	2007	-21%
		Net accounting ratios: loss + reinsurance ratio: -63%
		Combined ratio: loss ratio + commission ratio + reinsurance
		ratio + expense ratio: -102%
		Financial income ratio: investment results/earned gross
		premiums: 12%
		Gross insurance profits: 110,779,676 USD
Consolidated and condensed profit		Gross insurance profit margin: 14%
and loss and ratios	2007	Income tax: -10,677,941 USD
		Net income after tax: 47,220,658 USD
		Net profit margin: 6%
		Paid on gross witten premiums: 60,559,000 USD
		Paid on ceded premiums: 2,859,000 USD
Taxation on insurance by branch	2007	Fixed stamps amount: 2,716,000 USD
		Total taxes and stamps imposed: 66,174,000 USD
		% of gross written premium: 8.73%
	Public insura	nce – Civil Servants' Fund
		Members: 72,999
		Beneficiaries:
Members and beneficiaries	2008	Husband/wife/son/daughter: 169,783
		• Father/mother: 26,580
		• Brother/sister: 1,654
		Members: 545
		Beneficiaries:
	2008	Husband/wife/son/daughter: 787
New members and beneficiaries		• Father/mother: 74
		Brother/sister: 1
Registered medical care contributions 2008		Medical care: 106,027 transactions
	2008	Amount: 114,321,817,000 LBP
	2000	Dental care: 13,466 transactions
		Amount: 5,731,827,000 LBP
		Beneficiaries: 271,125
		Patients: 39,780
Hospitalization statistics	2008	Hospitalization days: 120,065
220 printing in statistics	2000	Due vlaue: 44,421,201,000 LBP
		Daily cost: 327,906 LBP
		Cost by patient: 1,004,928 LBP

Category	Year	Statistics
	Public insura	nnce – Civil Servants' Fund
		Education
		• Contributions: 24,804
		• Paid sums: 67,526,436,000 LBP
		• Paid value: 67,352,057,000 LBP
		Marriage
		• Contributions: 526
		• Paid sums: 802,320,000 LBP
	2008	• Paid value: 667,492,000 LBP
Social contributions and aids demand		Birth
		• Contributions: 1,482
		• Paid sums: 700,000,000 LBP
		• Paid value: 633,299,000 LBP
		Death
		• Contributions: 1,612
		• Paid sums: 6,900,000,000 LBP
		• Paid value: 6,862,551,000 LBP
	Pro	fessional activities
New doctors	2008	Total number: 358 Speciality: 192
Designation fore for a destar	2008	Specialist: 1,095,000 LBP

Professional activities			
New doctors	2008	Total number: 358 Speciality: 192	
Registration fees for a doctor	2008	Specialist: 1,095,000 LBP Generalist: 690,000 LBP	
Dentists	2008	Practicing: 4,316	
Pharmacies	2008	New: 117 Total: 2,006	
Pharmacists	2008	New 248 Total: 4,990	
Nurses	2008	New: 1,040 Total: 6,953	
Physiotherapists	2008	Total: 1,322	
Photographers	2008	Total: 251	
Lawyers	2008	Total: 7,809	

USD 1 = LBP 1507.5

Contents

- 1. RESIDENTS IN LEBANON
- 2. MORPHOLOGY, CLIMATOLOGY, HYDROLOGY VEGETATION AND ENVIRONMENT
- 3. GREEN PROJECT AND AGRICULTURE
- 4. INDUSTRY
- 5. BUSINESS AND REAL ESTATE REGISTERS, ENTREPRENEURSHIP, CONSTRUCTION AND ENGINEERS
- 6. TRADE
- 7. HABITAT
- 8. TOURISM
- 9. TRANSPORT AND POST
- 10. FINANCIAL SECTOR
- 11. PUBLIC FINANCE
- 12. EDUCATION
- 13. HEALTH
- 14. INSURANCE AND REINSURANCE
- 15. PUBLIC INSURANCE
- 16. PROFESSIONAL ACTIVITIES

LIST OF DETAILED TABLES