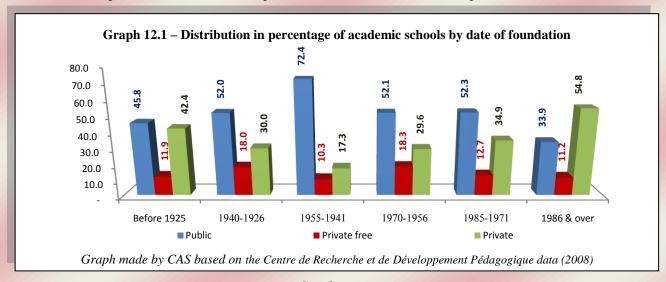
12. EDUCATION

The Centre de Recherche et de Développement Pédagogique provides CAS with education figures. Education deals with academic, vocational, and higher education.

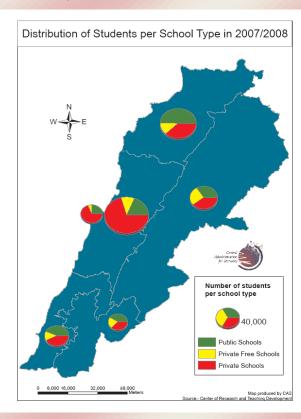
Academic education

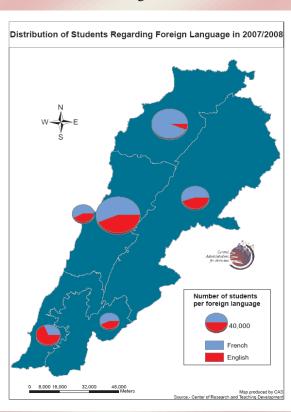
There are 2,805 schools in Lebanon during the academic year 2007/2008. 907,211 Students are studying in these schools recruiting 87,808 people. 2.1% of these schools were established before 1925 and 34.3% since 1986. 49.4% are public schools, 13.3% are private free schools and 37.3% are private schools.



Students

The 907,211 students during the academic year 2007/2008 are studying in public (33.2%), in private free (13.9%) and in private schools (52.8%). Among the 907,211 students, 50.2% are female students. 16.6% of students are in pre-school, 49.1% are in elementary school, 21.1% are in intermediary school and 13.3% are in secondary school. 62.4% of the students are french educated and 37.6% are english educated.





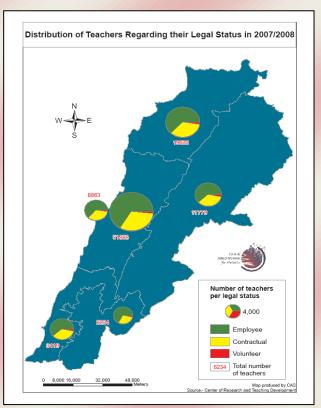
Employees

The 2,805 schools recruit 87,808 people divided among employees (63.8%), contractuals (34.0%) and volunteers (2.2%).

Table 12.1 – Distribution in percentage of teachers regarding their legal status in academic schools by Mohafazat in 2007/2008

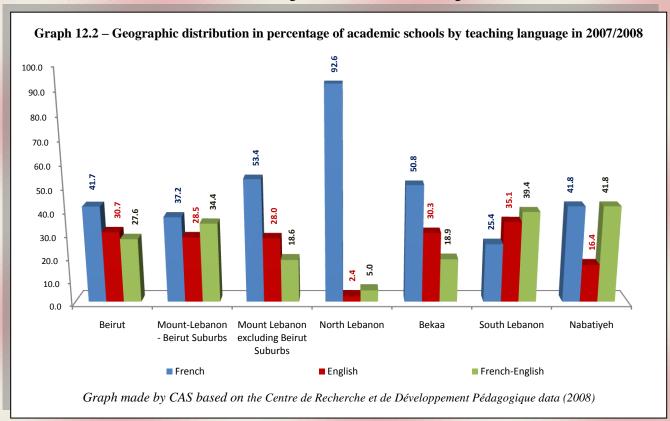
Mohafazat	Teachers'	Teachers' percentage	
	number		
Beirut	8,863	10.1%	
Mount-Lebanon –	20.225	23.0%	
Beirut suburbs	20,235		
Mount Lebanon		13.3%	
excluding Beirut	11,648		
suburbs			
North Lebanon	19,630	22.4%	
Bekaa	11,779	13.4%	
South Lebanon	9,149	10.7%	
Nabatiyeh	6,234	7.1%	
Total	87,808	100.0%	

Table made by CAS based on the Centre de Recherche et de Développement Pédagogique data (2008)



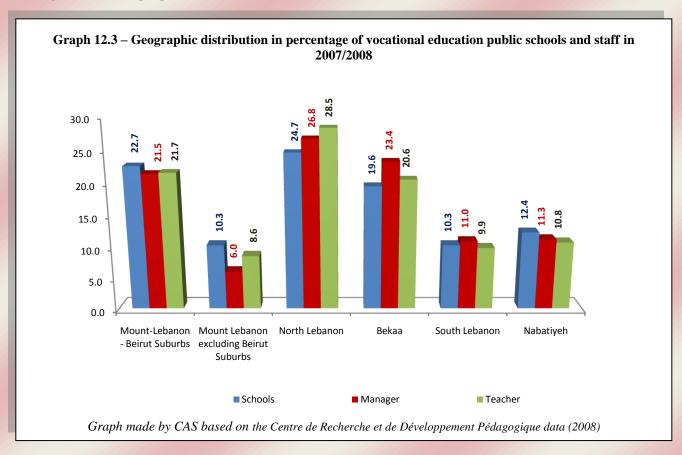
Schools

The 2,805 schools are pre-schools (2.7%), elementary (27.3%), intermediary (43.9%) and secondary schools (26.1%). 21.8% schools teach in English, 22.7% in French-English and 55.4% in French.

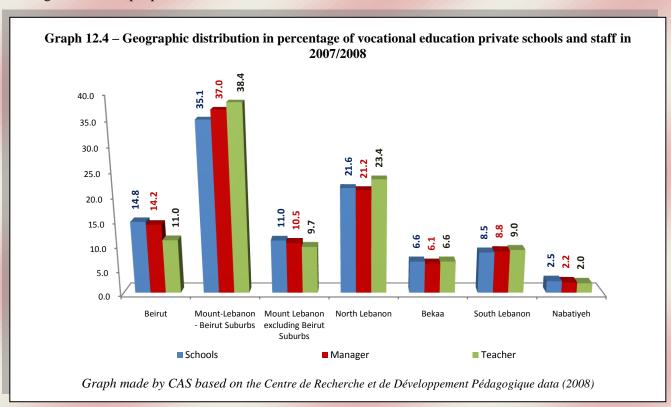


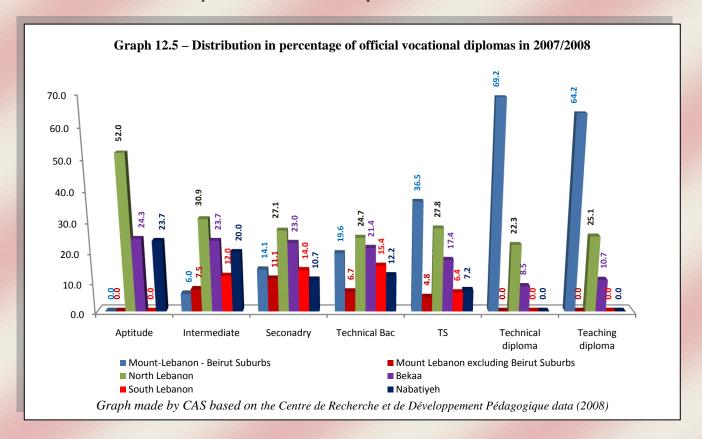
Vocational education

There are 97 official vocation education schools in Lebanon recruiting 10,394 teachers and 435 managers. Among these 10,829 people, 41.6% are females.

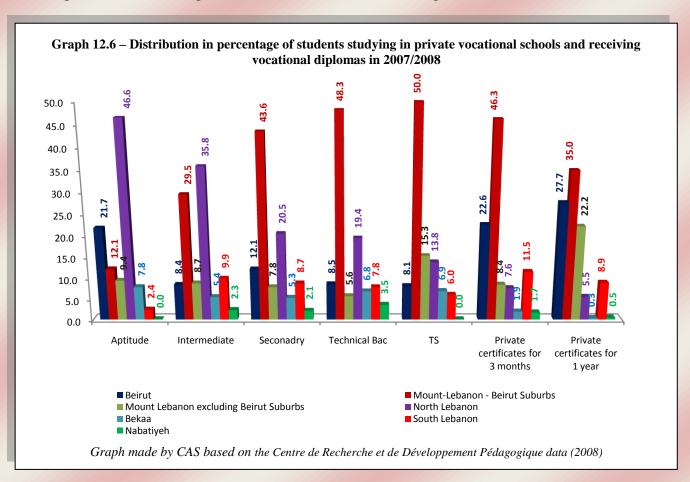


There are 365 private vocation education schools in Lebanon recruiting 7,035 teachers and 457 managers. Among these 7,492 people, 48.7%% are females.



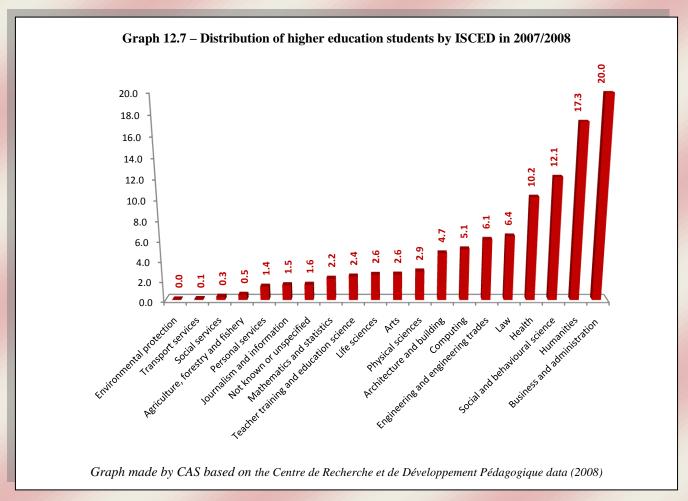


As for private vocational diplomas, 62,285 students reciebved diplomas in 2007/2008.



Higher education

There are 167,165 students enrolled in higer education in Lebanon in 2007/2008 of whom 54.9% are females and 85.7% are Lebanese. Among the 167,165 students, there are 44.4% enrolled in the Lebanese University. There are 5,064 managers working in higher education in Lebanon in 2007/2008 of whom 50.6% are females and 36.3% are working in the Lebanese University. There are also 14,608 professors teachning in higher education in 2007/2008 of whom 35.4% are females and 36.0% are teaching in the Lebanese University. The 167,165 students are enrolled in 20 majors according to the International Standard Classification of Education (USCED). 20.0% of students are enrolled in Businnes and administration major.



Education in Lebanon

Finally, we sketch a general dashboard of education in Lebanon for the academic year 2007/2008.

Table 12.2 - General education dashboard in Lebanon in 2007/2008

Type of establishment	Establishments	Students	Professors / Teachers	Managers		
Academic education						
Public schools	1,385	301,380	33,376			
Private free schools	374	126,391	6,605			
Private schools	1,046	479,440	41,827			
Vocational education						
Public vocational schools	97	40,253	10,394	435		
Private vocational schools	354	62,285	7,035	457		
Higher education						
Public universities	1	74,176	5,256	1,840		
Private universities	37	92,989	9,352	3,224		

Table made by CAS based on the Centre de Recherche et de Développement Pédagogique data (2008)